# **Preparing for Influenza Season**

(Survey in field May 12-22, 2020; offered in English and in French. Results include responses in both languages)



Association des Pharmaciens du Canada

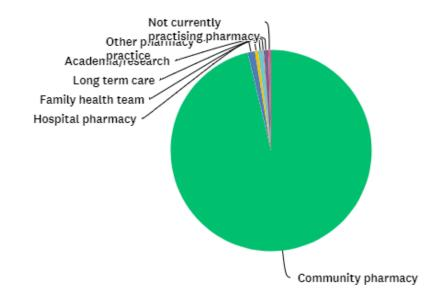
CANADIAN PHARMACISTS ASSOCIATION



- Overall, more than 78% of pharmacists report being concerned or very concerned with providing influenza immunizations safely to their patients, while protecting themselves and their staff.
- Pharmacists' primary concerns are:
  - How to organize workflow to deliver service safely (79%)
  - Masks for patients (79%)
  - Availability of PPE for staff (77%)
  - Remuneration to make service viable, because of added costs to do so safely (66%)
- Supply of vaccine is a concern
- There was a strong consensus that delivery model will have to be appointment based, with time and space for distancing, cleaning, PPE donning and doffing, overlapping staff.



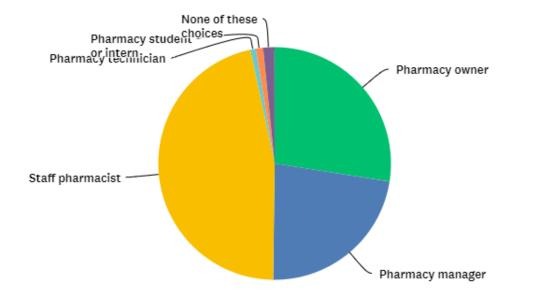
#### Please select the option that best describes your place of practice? All Results



ANSWER CHOICES	▼ RESPONSES	*
✓ Community pharmacy	96.25%	1,156
<ul> <li>Hospital pharmacy</li> </ul>	1.17%	14
✓ Family health team	0.50%	6
✓ Long term care	0.83%	10
✓ Academia/research	0.08%	1
<ul> <li>Other pharmacy practice</li> </ul>	0.75%	9
<ul> <li>Not currently practising pharmacy</li> </ul>	0.42%	5
TOTAL		1,201



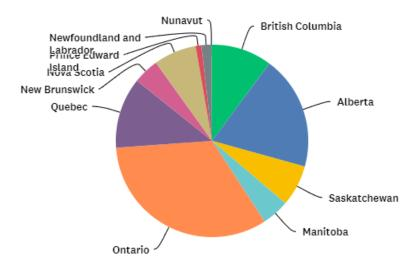
#### Please select the option that best describes your position at your place of practice All Results



ANSWER CHOICES	<ul> <li>RESPONSES</li> </ul>	*
<ul> <li>Pharmacy owner</li> </ul>	27.48%	330
<ul> <li>Pharmacy manager</li> </ul>	22.73%	273
✓ Staff pharmacist	46.46%	558
<ul> <li>Pharmacy technician</li> </ul>	0.75%	9
<ul> <li>Pharmacy student or intern</li> </ul>	1.00%	12
<ul> <li>None of these choices</li> </ul>	1.58%	19
TOTAL		1,201

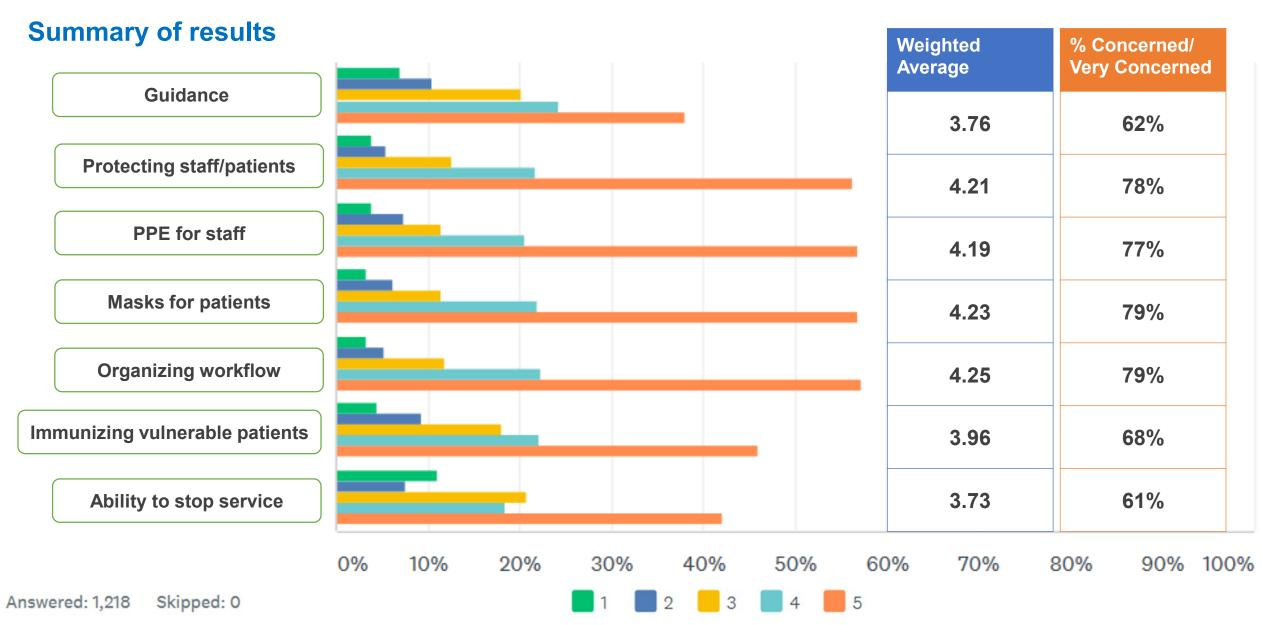


### Please select your province or territory? All Results

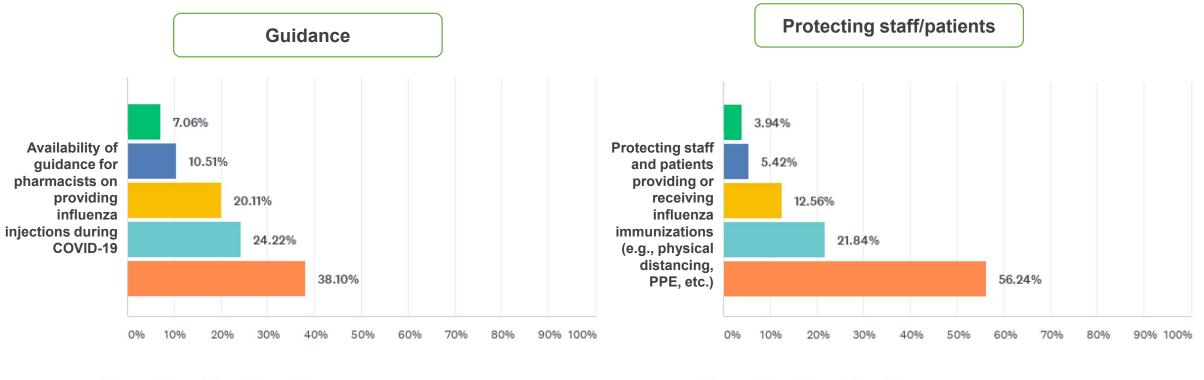


ANSWER CHOICES 🔹	RESPONSES	*
✓ British Columbia	10.16%	122
✓ Alberta	19.15%	230
✓ Saskatchewan	6.91%	83
✓ Manitoba	4.58%	55
✓ Ontario	33.06%	397
- Quebec	11.91%	143
✓ New Brunswick	4.33%	52
<ul> <li>Nova Scotia</li> </ul>	7.16%	86
<ul> <li>Prince Edward Island</li> </ul>	1.00%	12
<ul> <li>Newfoundland and Labrador</li> </ul>	1.67%	20
✓ Nunavut	0.08%	1
✓ Yukon	0.00%	0
<ul> <li>Northwest Territories</li> </ul>	0.00%	0
✓ Not in Canada	0.00%	0
TOTAL		1,201





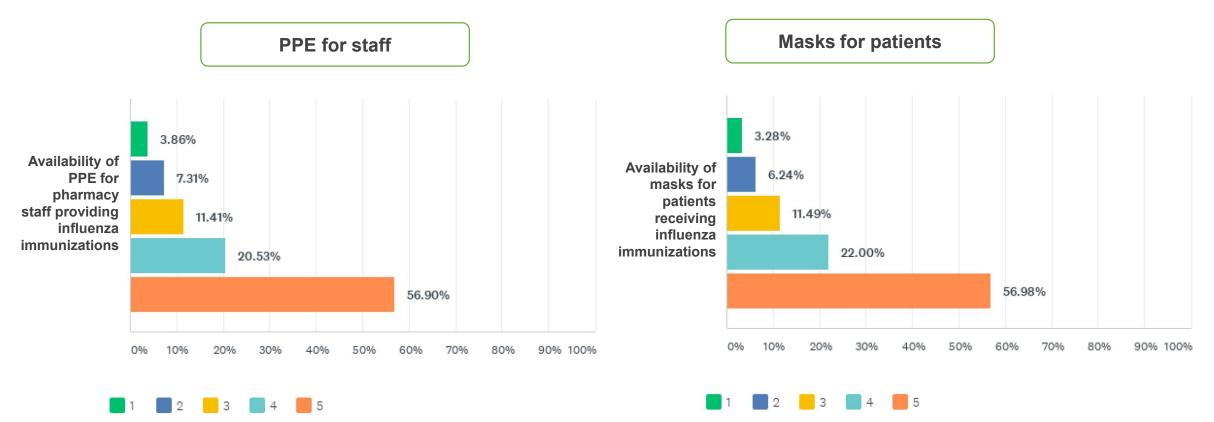
# A closer look



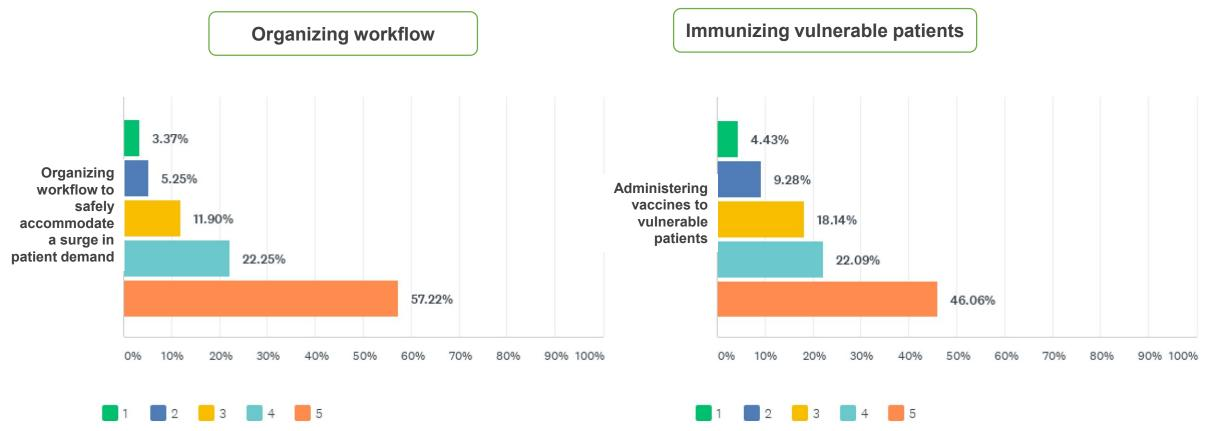
**1** 2 **3** 4 **5** 

**1 2 3 4 5** 

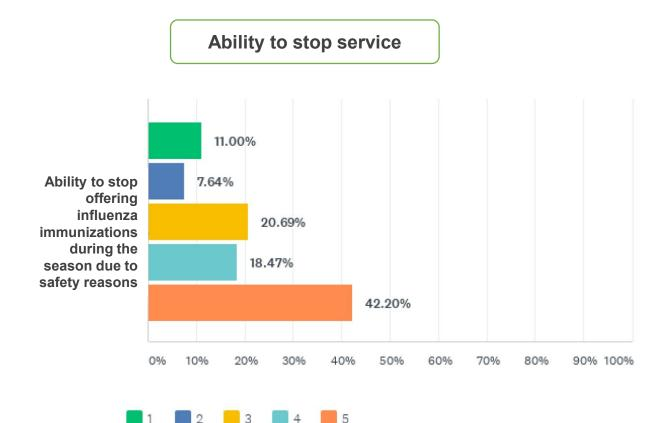












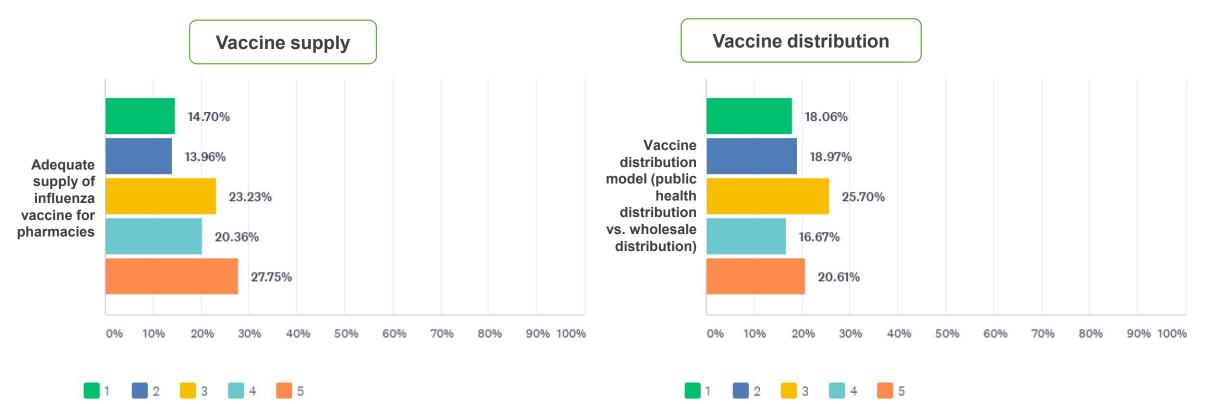


## **Summary of results**

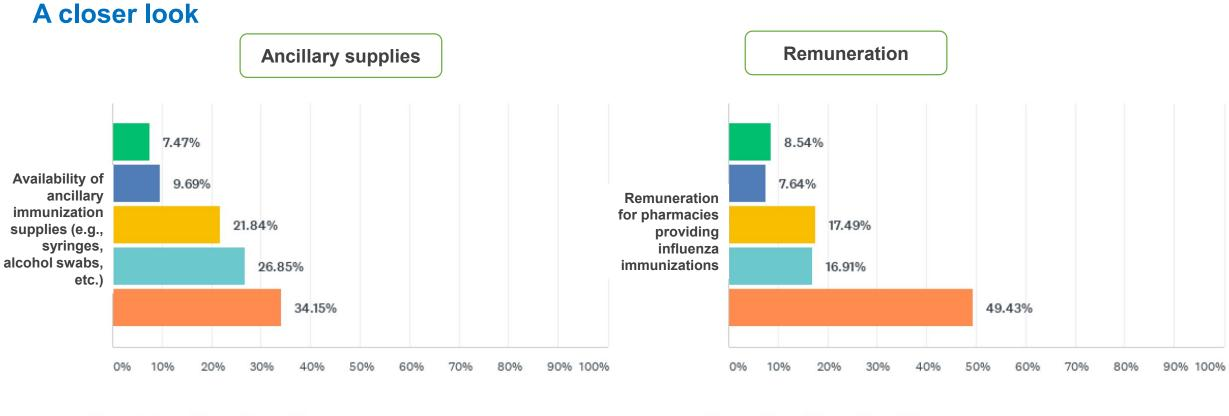


5

Answered: 1,218 Skipped: 0







1 2 3 4 5

**1** 2 3 4 **5** 



